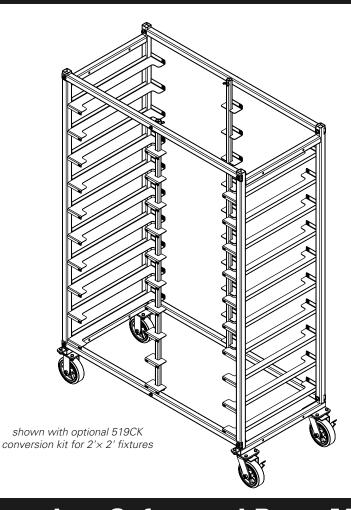


# **Model 519 Light Fixture Cart**



# **Operating, Safety and Parts Manual**

12/2020



Read and understand this material before operating or servicing the Light Fixture Cart. Failure to understand how to safely operate and service this unit may result in serious injury or death.

This manual is free of charge. All personnel who operate the Light Fixture Cart should have a copy of this manual and read and understand its contents. To request a copy of this manual or replacement safety decals, or for technical assistance, call or write to the address below. All information, specifications and product designs may change due to design improvements or updates and are subject to change without notice. Current Tools does not assume any liability for damages resulting from misuse or incorrect application of its products.

# (A) TABLE OF CONTENTS

| Safety Alerts                                | 2 |
|--|---|
| Important Safety Information                 |   |
| Specifications                               | 3 |
| Assembly Instructions and Parts List — 519   |   |
| -  |   |
| Assembly Instructions and Parts List — 519CK | 5 |

### (A) SAFETY ALERTS



# Safety Alert **Symbol**

THIS SAFETY SYMBOL is used to call your attention to instructions that concern your personal safety. It means: ATTENTION! BE AWARE! THIS IS AN IMPORTANT SAFETY INSTRUCTION!

Read, understand and follow these safety instructions. Failure to follow these safety instructions may result in injury or death.

# DANGER

Immediate hazards which, if not avoided, WILL result in serious personal injury or death.

# **A WARNING**

Hazards or unsafe practices which, if not avoided, COULD result in serious personal injury or death.

# **A** CAUTION

Hazards or unsafe practices which, if not avoided, COULD result in minor personal injury or property damage.

### **RETAIN SAFETY INFORMATION**



This manual should be read and understood by all personnel who service or operate this Light Fixture Cart. Failure to understand how to safely service and operate this unit could result in injury or death. This unit should only be serviced or operated by qualified personnel.

### (A) IMPORTANT SAFETY INFORMATION

**AWARNING** Ensure all caster hardware is installed and tightened prior to use.

**AWARNING** Ensure all frame assembly hardware is installed and tightened prior to use.

**AWARNING** DO NOT climb on the Light Fixture Cart.

▲ CAUTION Secure all light fixtures prior to transport.

**A CAUTION** ONLY roll on a firm, flat, smooth surface.

**A CAUTION**BE AWARE of pinch points when assemblying or loading the light fixture cart.

LOAD fixtures starting at the bottom level and work upwards.
UNLOAD fixtures starting at the top level and work downwards.

**Ensure the light fixture cart is properly secured prior to transport** 

## (\*\*) SPECIFICATIONS

Model No. 519

Overall Dimensions | 55" x 25" x 79"

Total Weight Capacity 750 lbs.

Weight Capacity per 2'x4' shelf 75 lbs.

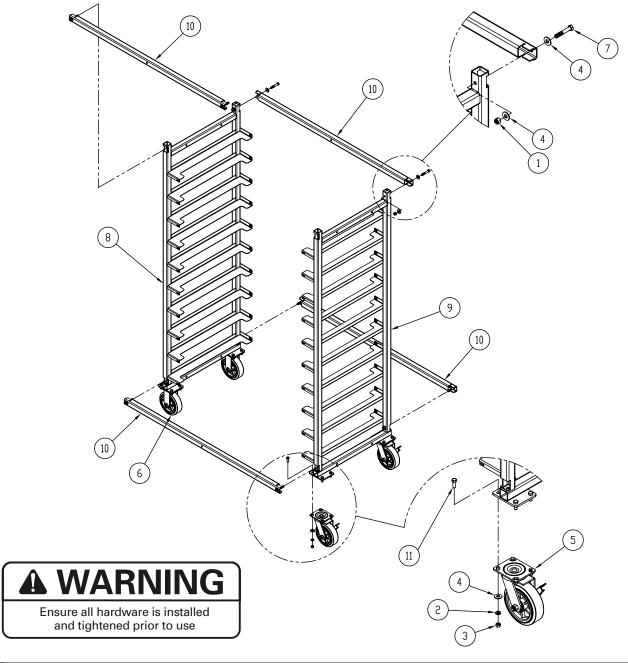
Weight Capacity per 2'X2' shelf 37.5 lbs.

Capacity: 2'x4' Fixtures | 10

2'x2' Fixtures | 20 (with optional 519CK conversion kit)

Weight (w/o conversion kit) 164 lbs.
Weight (with conversion kit) 188 lbs.

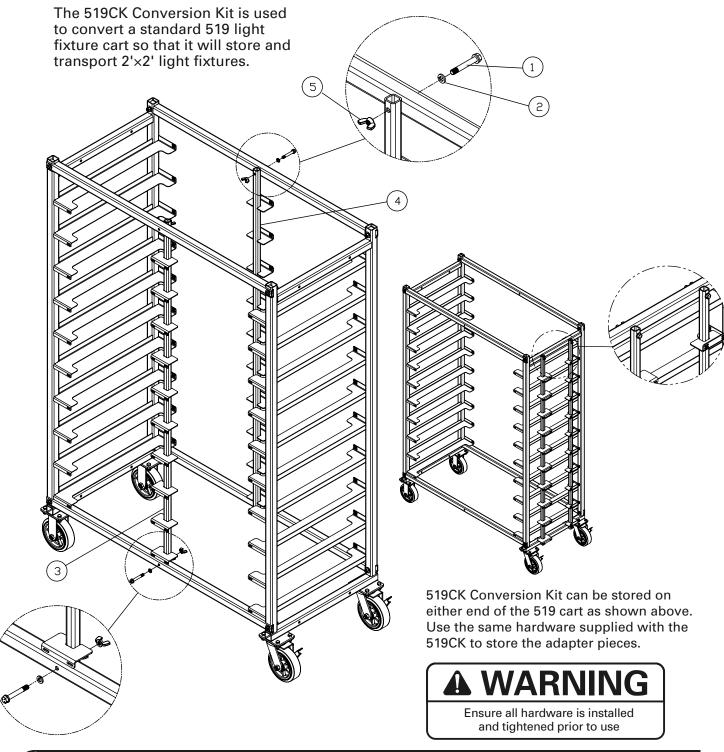
# ASSEMBLY INSTRUCTIONS — 519



# PARTS LIST

| ITEM | PART #   | DESCRIPTION                    | QTY. |
|------|----------|--------------------------------|------|
| 1    | 2-1501-4 | NUT – HEX, NYL. INS. 3/8–16    | 8    |
| 2    | 452-27   | WASHER – LOCK, 3/8"            | 16   |
| 3    | 452-28   | NUT – HEX, 3/8"                | 16   |
| 4    | 506-3    | WASHER – FLAT, 3/8"            | 32   |
| 5    | 513-001  | CASTER – SWIVEL                | 2    |
| 6    | 513-002  | CASTER – FIXED                 | 2    |
| 7    | 519-001  | SCREW – HX HD, 3/8–16 × 2 1/4" | 8    |
| 8    | 519-105  | FRAME – LEFT SIDE              | 1    |
| 9    | 519-106  | FRAME – RIGHT SIDE             | 1    |
| 10   | 519-109  | CROSSBAR                       | 4    |
| 11   | 524-11   | SCREW – HX HD, 3/8–16 × 1"     | 16   |

## (A) ASSEMBLY INSTRUCTIONS — 519CK



## PARTS LIST — 519CK

| ITEM | PART #    | DESCRIPTION                   | QTY. |
|------|-----------|-------------------------------|------|
| 1    | 77HRB-004 | SCREW -HX HD CAP, 3/8-16 × 3" | 4    |
| 2    | 452-27    | WASHER – LOCK, 3/8"           | 4    |
| 3    | 519-111   | ADAPTER – FRONT               | 1    |
| 4    | 519-112   | ADAPTER – BACK                | 1    |
| 5    | 9518SR-13 | NUT – WING, 3/8-16            | 4    |